LK-1910SS5010Z

ŵ.

Computer-controlled, High-speed Shape-tacking Machine (without the work clamp foot for attaching hooks & eyes and snaps)



IUKLECO PRODUCTS

SPECIFICATIONS

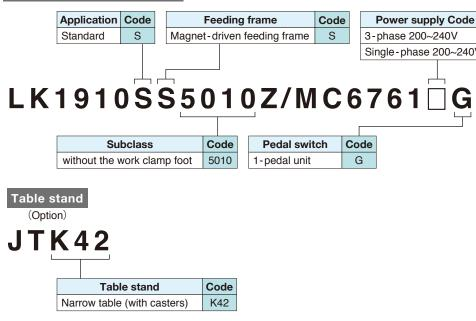
Model name	LK-1910SS5010Z	
Application	Standard	
Max.sewing speed	1,600sti/min*	
Stitch length	0.1mm~10mm	
Needle bar stroke	41.2mm	
Lift of the feeding frame	Max. 22mm	
Needle	DP×17 (#14)	
Hook	Double-capacity shuttle hook	
Wiper	Side-weeping type	
Feed motion work clamp foot	Max.20,000 stitches	
Number of patterns that can be input	200 patterns	
Memory medium	Memory /EEP-ROM	
Bobbin thread counter	Provided as standard (Up / down method)	
Lubrication	Centralized oil wick type	
Lubricating oil	JUKI New Defrix Oil No.2 (equivalent to ISO VG32)	
Sewing machine motor	AC servomotor (direct-drive system)	
Power consumption	3 - phase 200~240V / 380VA	
Weight	Machine head (include motor) 46kg, control box 5kg	

*"sti/min" stands for "Stitches per Minute.

JUKI ECO PRODUCTS

WHEN YOU PLACE ORDERS

Machine head / Control box





2-11-1, TSURUMAKI, TAMA-SHI, TOKYO 206-8551, JAPAN PHONE : (81) 42-357-2370 JUKI CORPORATION FAX : (81) 42-357-2274 SEWING MACHINERY & SYSTEMS BUSINESS UNIT http://www.juki.com

which is stricter than other restrictions, such as those of the RoHS Directive.

For details of JUKI ECO PRODUCTS, refer to: http://www.juki.co.ip/eco_e/index.html

* Specifications and appearance are subject to change without prior notice for improvement. * Read the instruction manual before putting the machine into service to ensure safety. * This catalogue prints with environment-friendly soyink on recycle paper. * Paper from responsible sources FSC[™] C001712

LK-1910SS5010Z

Code	Code	
0V	D	
0~240V	К	



• To order, please contact your nearest JUKI distributor.

The LK-1910SS5010Z is an eco-friendly product which complies with JUKI ECO PRODUCTS standards for protecting the environment

The sewing machine complies with the "Juki Group Green Procurement Guidelines" on the use of hazardous substances

*The RoHS Directive is an EU Directive limiting the use of 6 hazardous substances (lead, hexavalent chromium, mercury, cadmium, PBB and PBDE) in electrical and electronic equipment. The Juki Green Procurement Guideline is the voluntarily established criteria to eliminate not only the aforementioned six substances, but also other ones which also adversely affect the environment.




LK-1910SS5010Z

Computer-controlled, High-speed Shape-tacking Machine (without the work clamp foot for attaching hooks & eyes and snaps)

Productivity is increased by using two units of the LK-1910SS5010Z.

Increased productivity is promised when the operator operates two sewing machines alternately, i.e., one is the sewing machine for attaching hooks, and the other is the sewing machine for attaching eyes.



Work clamp foot for attaching hook & eye and snaps

•Select a work clamp foot for hooks & eyes and snaps from the optional parts table shown on the right. Place an order for the work clamp foot required for attaching them.

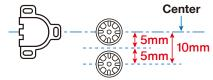




•The position of snaps can be changed in three stages from the center in a downward direction (maximum distance from the center : 10 mm).

The snap can be attached at the position that longitudinally deviates from the position of hook & eve attached to the center of waist belt.

As a result, turning over of the belt can be prevented. (See the figure given below.)



• Since the feed plate of work clamp foot can be replaced by a simple snap-in operation, setup changing can be carried out with ease.

• Since the side zipper can be set on the sewing machine from the front side of the operator as in the case of rear the zipper, workability is improved.

OPTION

Work clamp foot for attaching hooks & eves and snaps

		Feeding fram	e	Offset feed	plate*2
Model	Classification	PART No.	Hooks & eyes and snaps)	Offset amount (mm)	PART No.
M508	for hooks	400-05742		5	400-05774
				10	400-05775
	for eyes	400-05744	18	5	400-05778
			8.6	10	400-05779
M520	for hooks	400-06242		5	400-05770
			8.6	10	400-05771
	for eyes	400-06253	21	5	400-05772
				10	400-05773
M525	for hooks	400-06237	a 21	5	400-05750
				10	400-05751
	for eyes	400-06246	25	5	400-05752
	ior eyes	400-00240	8.6	10	400-05753
M528	for hooks	400-06240		5	400-05760
	for eyes	400-06249		5	400-05762
M533	for hooks	400-06245		_	_
	for eyes	400-06256	33	_	_
M608	for hooks	400-05743		5	400-05776
				10	400-05777
	for eyes 400-0	400-05744	18	5	400-05778
		400-03744		10	400-05779
M670	for hooks	400-06240		5	400-05760
	for eyes	400-06251		5	400-05764
SW-II	Integrated	400-06259	for hooks for eyes 7.6 8.6 7.6 8.6		_
M510	Integrated	400-06257		_	_
M10	Integrated	400-06258	$\frac{7}{100} \frac{7}{100} \frac{7}$	_	_

*1 In the case of attaching the work clamp foot for attaching hooks & eyes and snaps to the LK-1910 models other than those developed specifically for attaching them, it is necessary to separately place an order for the mounting plate (part number : 400-04818).

*2 The offset feed plate is not included in the work clamp foot asm. It is therefore necessary to separately place an order for the offset feed plate. (The feed plate for the sewing machine without offset function is included in the work clamp foot asm.) *3 Hooks & eyes and snaps other than those of "OM \$6.6, OM \$7.6" made by OISHI INDUSTRIES CO. LTD. are not applicable.